

Project Ideas for Home

Learning at Home with World Book Timelines

Timelines are a great way to come together to learn or create. Learn about a topic with a pre-created timeline or create your own from scratch!

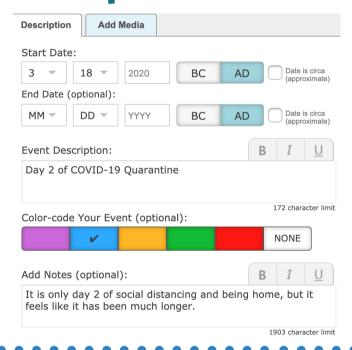


Kids can use this as an independent activity, or use this as a way connect and create something together as a group.

Life can move really fast. Keeping a journal can help you keep track of the events in your life and how they affected you. Try keeping a *Timelines* journal, where every day is a new event.

- In Timelines, choose Create a Timeline (make sure you're signed into your World Book account in order to save)
- 2. Each day, create a new event and write about your day in the notes. What happened that day? How did that make you feel?
- 3. Use the **color-coding** to classify how you feel each day (yellow= happy, blue= sad, etc)

Keep a Journal!



Learn about the Setting of your Favorite Movie!



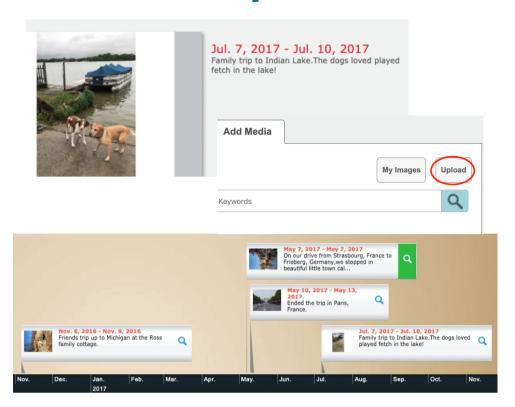
Have a favorite movie you can't stop watching? Learn more about where it takes place using *Timelines*!

- 1. Use the **Search** bar to search for the place your movie is set in.
- 2. Explore that timeline, focusing on the time around which the movie takes place.
- 3. Use the **color-coding** to highlight any important events that may have (or should have) influenced the plot of the movie.
- 4. Compare and contrast the true history of that place to how it's portrayed in the film.

Create a Virtual Scrapbook!

Keep all your memories chronicled in a *Timeline*!

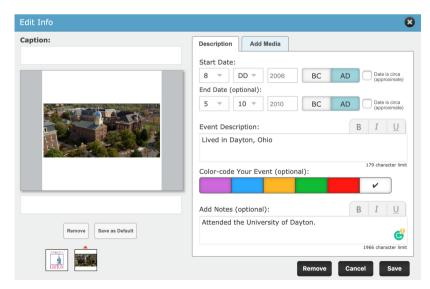
- In Timelines, choose Create a
 Timeline (make sure you're signed into your World Book account in order to save).
- 2. Create a new event for each memorable event (achievements, memories, vacations, etc) and write about it in the notes.
- 3. Upload your own pictures to complete your scrapbook!



Teach everyone about you! When were you born? What important events have you been through? Map them out in *Timelines*!

- 1.In *Timelines*, choose Create a
 Timeline (make sure you're signed into your World Book account in order to save).
- 2.Create a new event for anything you want to include (vacation, a concert, first day of school, birth of a sibling, anything you want).
- 3. Try including pictures to make it more personal!

Make a Timeline of Your Life



Want more ideas on how to use the countless resources on www.worldbookonline.com?

Watch our webinar: **Using World Book at Home** to learn how to access all of these features and for additional ideas to help support remote learning for families.